

## Palm Beach County Youth Violence Prevention Project

Dr. Bill Bales

Center for Criminology and Public Policy Research

Steering Committee Meetings West Palm Beach, July 28-29, 2005

#### **Presentation Outline**

- Purposes of the Project
- Research Questions to be Answered
- Data Sources
- Initial Findings
- **■** Future Analyses

#### Purposes of the Project

- 1. Determine the historical and current trends of violent crime in Palm Beach County, particularly aimed at predicting youth violence and incidents involving firearms
- 2. Identify ways to decrease the amount of violent youth crime within Palm Beach County

#### Purposes of the Project

3. Ensure that local agencies are involved in identifying and prioritizing evidence based violence prevention strategies throughout Palm Beach County.

#### Including the following agencies:

- Prevention
- Law Enforcement
- Courts
- Correctional

#### Research Questions to be Answered

#### General Crime Trends

- 1. What are the 15 year crime trends in Palm Beach County?
- 2. What are the 10 year violent crime trends involving firearms in Palm Beach County?
- 3. How do the crime trends within Palm Beach County compare to crime trends in 5 similar Counties in Florida?

#### Research Questions to be Answered

Offender and Victim Characteristics in Palm Beach County

- 4. What are the characteristics of the individuals arrested for murder since 2000?
  - Have their characteristics changed over time?
- 5. What are the characteristics of the victims of violent crimes committed with firearms since 2000?

#### Research Questions to be Answered

#### **Targeting Violent Crime in Palm Beach** County

- 6. Where in Palm Beach County are crimes involving firearms most likely to occur? (Forthcoming)
- 7. Where in Palm Beach County are murders most likely to occur? (Forthcoming)
- 8. What violent crime preventions strategies are found to be effective in other urban areas throughout the country? (Forthcoming)

#### Data sources

- Uniform Crime Reporting (UCR)Part I Crimes Offenses
  - ◆ All reported crimes 1990-2004
  - ◆ Part I Crimes include: murder, rape, robbery, aggravated assault, burglary, larceny, and auto theft
  - ◆ Violent crimes with firearms 1996-2004
  - **◆ Murders 1990-2004**
  - ◆ Palm Beach comparisons with Broward, Duval, Pinellas, Orange, Hillsborough

#### Data sources

- Florida Department of Law Enforcement <u>Arrests</u>
  - **◆ Computerized Criminal History data** (Rap Sheets)
  - **◆ All arrests in Palm Beach County** 1990-2005
  - ◆ Statewide arrest histories for all persons arrested in Palm Beach County

#### Data sources - cont.

Local Law Enforcement

- ◆ 29 separate municipalities, Sheriff's Office, School District, and FAU data
- ◆ All violent felonies with the use of a firearm
- Offender and victim characteristics, locations of crime and addresses of individuals

#### Data sources - cont.

Local Medical Examiner

◆Murder victims 1999-2005, ages 30 years and younger

 Characteristics, biographical information, toxicology results, home address



## Historical Crime Trends for Palm Beach County 1990-2004

## Overall Crime Rates in Palm Beach County: Per 100,000



Data Source: UCR

## Violent Crime Rates in Palm Beach County: Per 100,000



Data Source: UCR - Murder, Sexual Battery, Robbery, Aggravated Assault

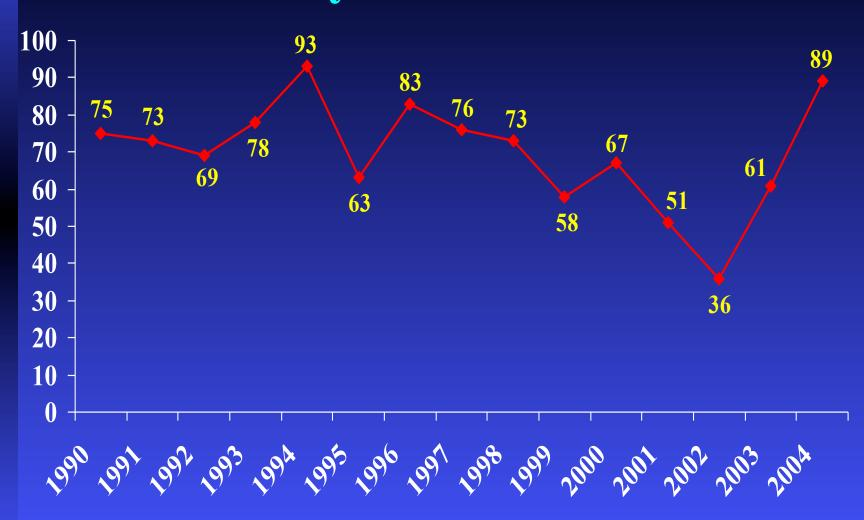
## Violent Crime Rates Involving Firearms in Palm Beach County: Per 100,000



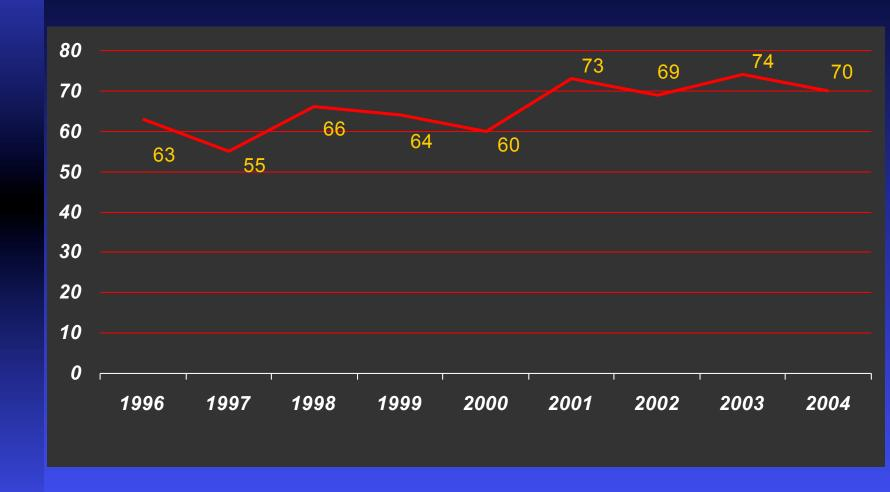
Data Source: UCR

#### Number of Murders in Palm Beach County

Data Source: UCR (1990-2004)



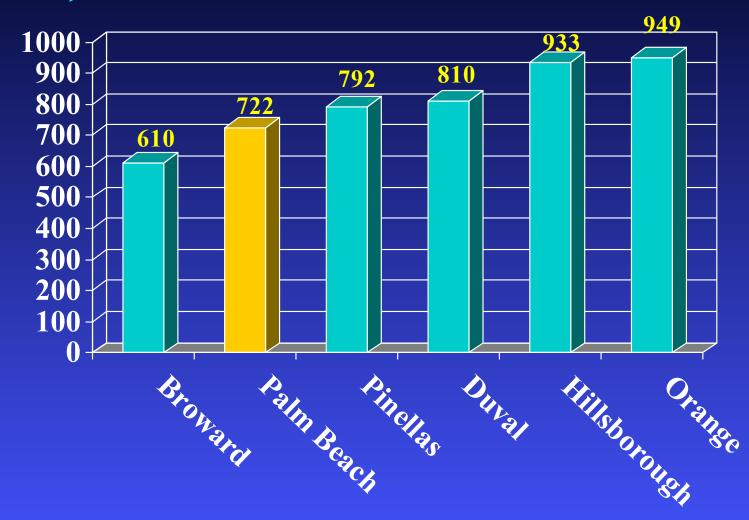
#### Percent of Murders Involving Firearms in Palm Beach County



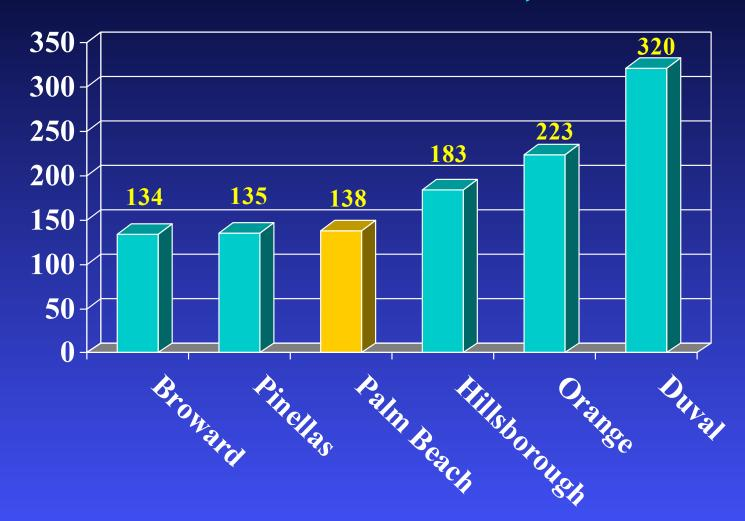


# Crime Trends: Palm Beach County Compared to Broward, Duval, Hillsborough, Orange, and Pinellas Counties

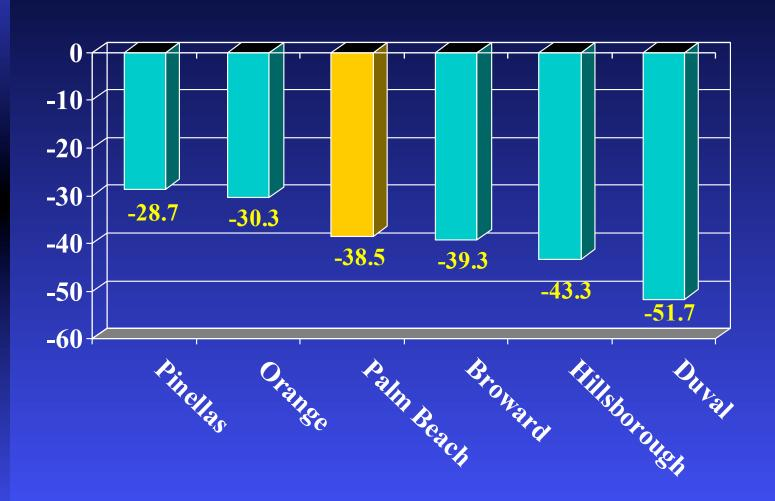
## Violent Crime Rate 2004: Per 100,000



#### Violent Crime Rate Involving Firearms 2004: Per 100,000



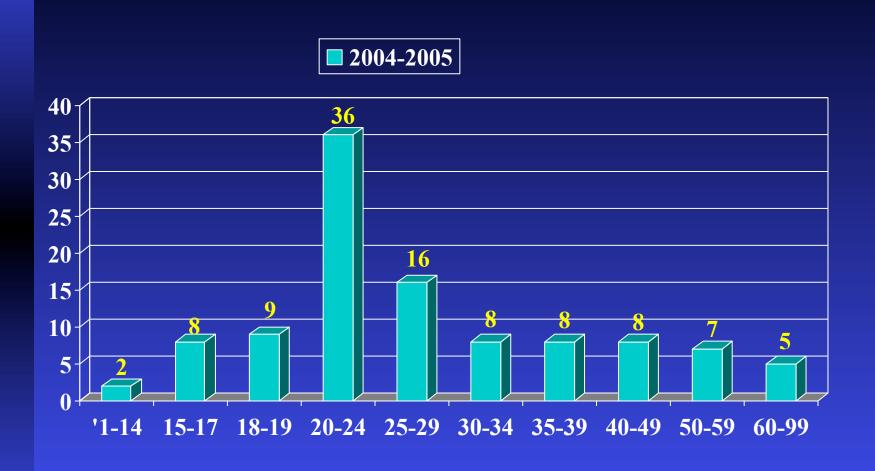
## Percent Change from 1999 to 2004 in Violent Crime Rates





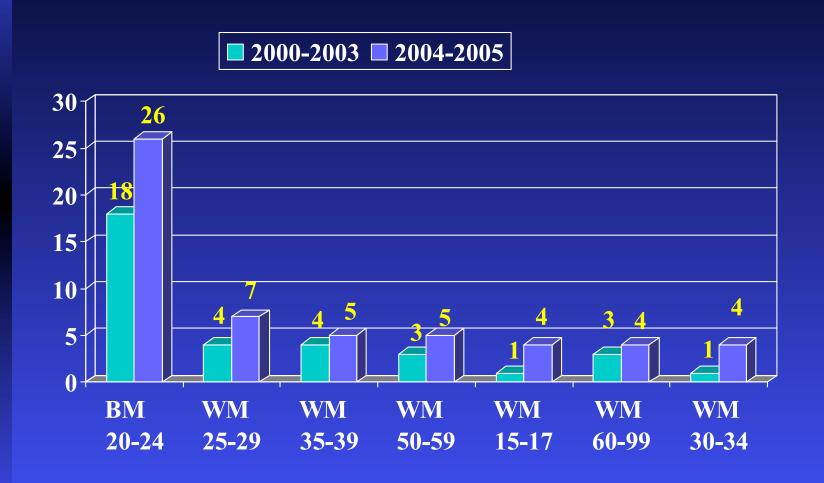
## Characteristics of Individuals Arrested for Murder in Palm Beach County

#### Murder Rates by Age Groups

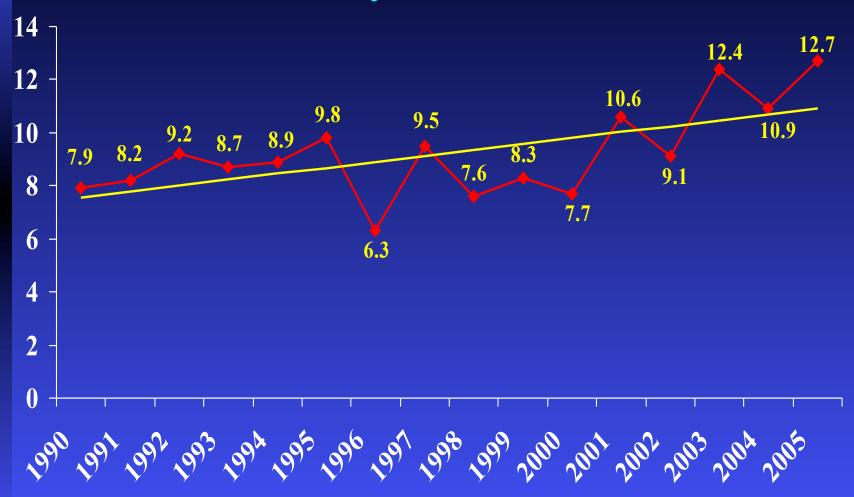


#### Percent of Murder Arrests by Demographic Groups Figure shows demographic categories that increased from

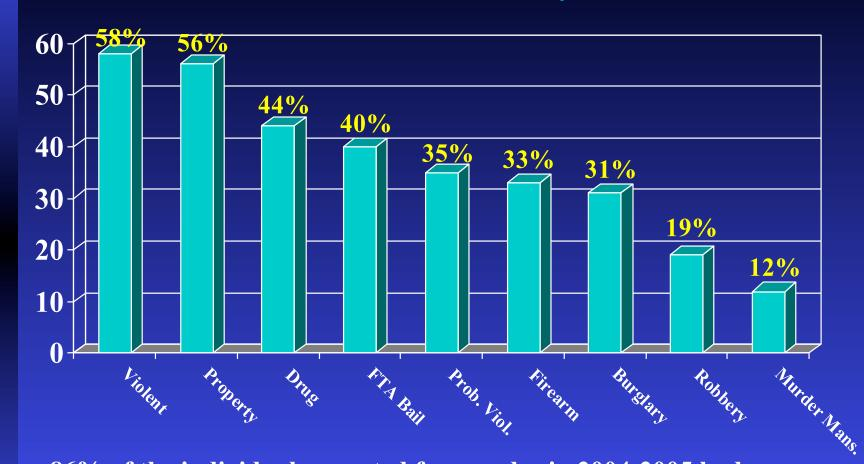
Figure shows demographic categories that increased from 2000/2003 to 2004/2005



## Average Number of Prior Arrest Charges for Individuals Arrested for Murder in Palm Beach County

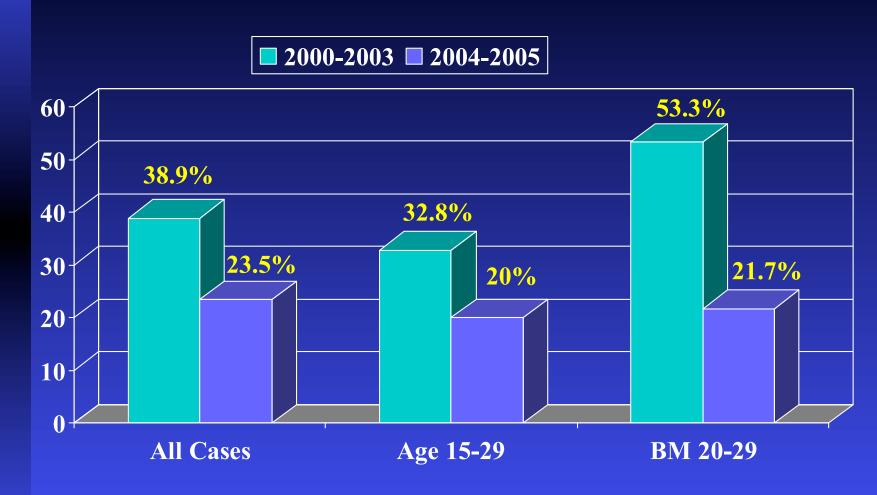


### Percent of Individuals with Prior Offenses Arrested for Murder in Palm Beach County (2004-2005)

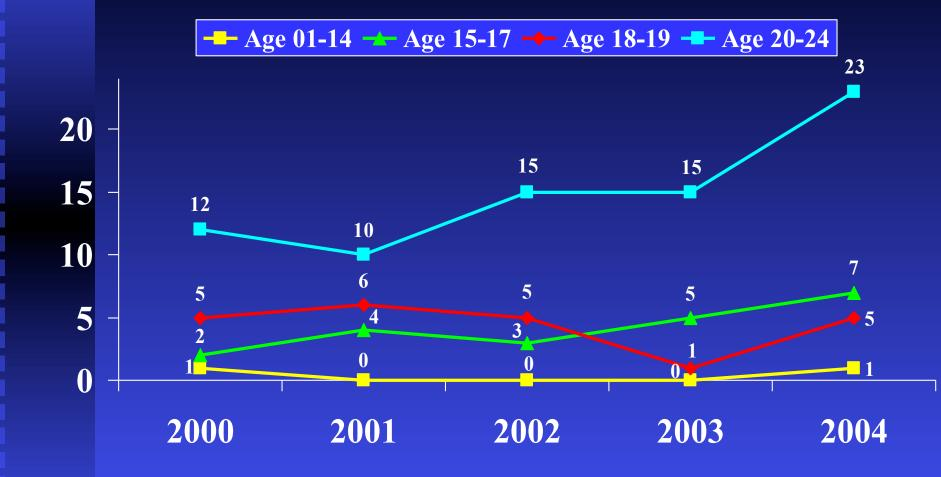


86% of the individuals arrested for murder in 2004-2005 had prior arrest records

## Percent of Arrested Murderers with Prior Offenses Outside of Palm Beach County



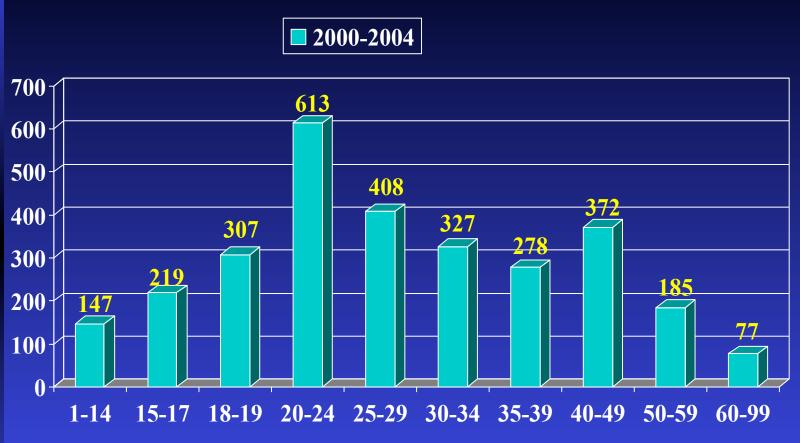
#### Murder Arrest Data by Age



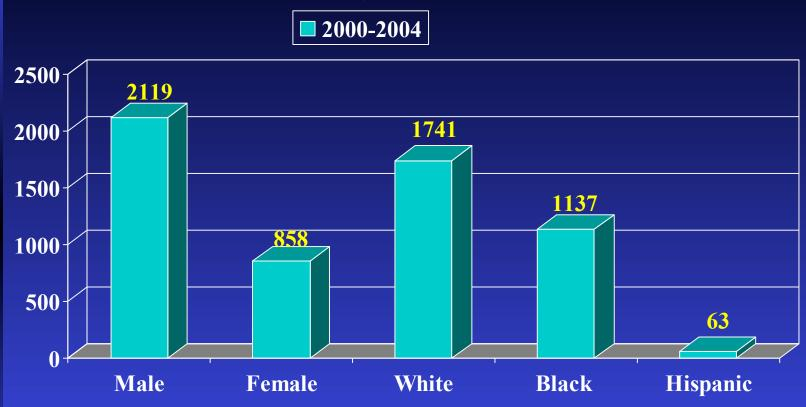


## Characteristics of Victims of Violent Crimes Committed with a Firearm in Palm Beach County

## Victims of Violent Crimes Committed with a Firearm by Age Groups



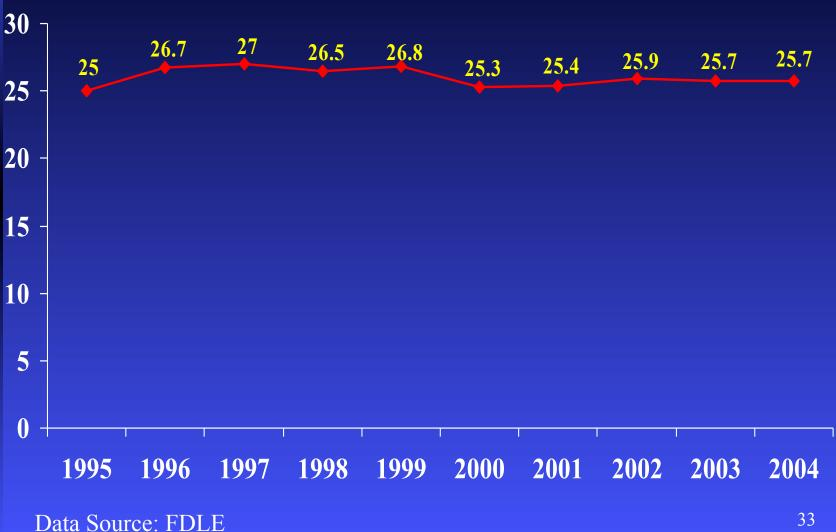
## Victims of Violent Crime Committed with a Firearm by Gender and Race



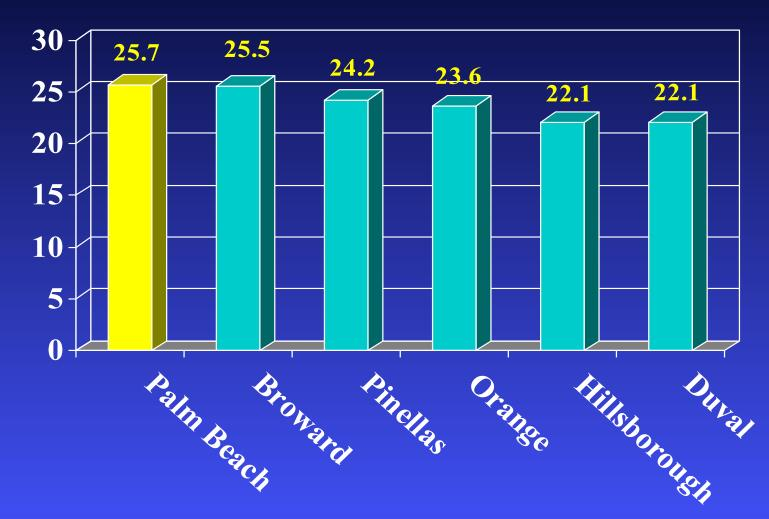


#### Law Enforcement Resources

#### **Rate of Certified Law Enforcement** Officers in Palm Beach County: Per 10,000



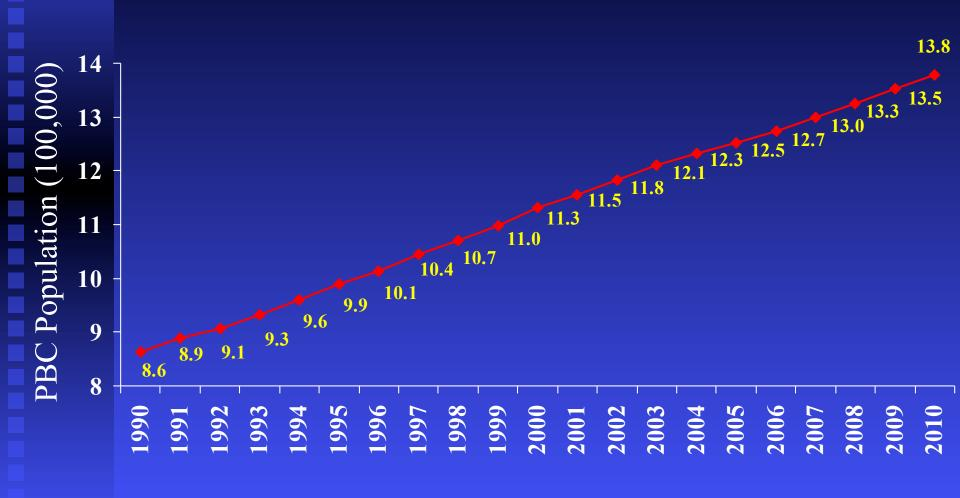
#### 2004 Rate of Certified Law Enforcement Officers across Six Counties: Per 10,000



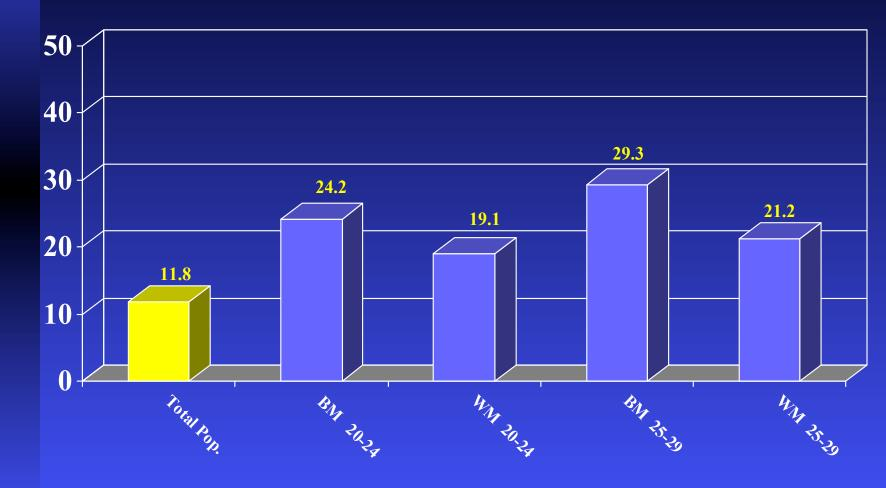


## **Census Population Growth in Palm Beach County**

## Palm Beach County Population 1990-2010



#### **Percent of Growth by Offender** Demographic Groups: 2004-2010





#### **Future Data Analysis**

Victim demographics compared with offender demographics

Victim toxicology reports

**Crime location mapping** 

Offender and victim residence mapping

Offender and victim profile to include contacts with DCF, DJJ, School District, and place of birth

Case Sampling for Qualitative Research?